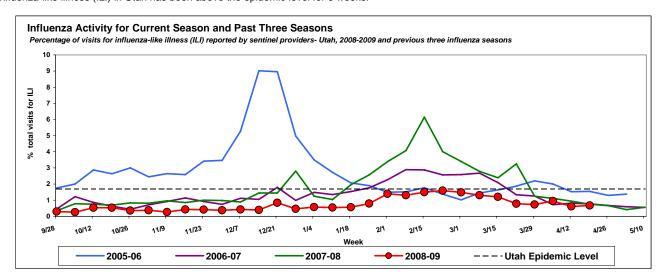
Influenza-Like Illness (ILI) Activity in Utah

Influenza-like illness (ILI) state rate in Utah is currently below the epidemic level in Utah. Influenza-like illness (ILI) in Utah has been above the epidemic level for 0 weeks.



Weekly Percentage of Visits to Utah Sentinel Providers Due to Influenza-Like Illness (ILI) by Age Group, Health District, and County - Utah

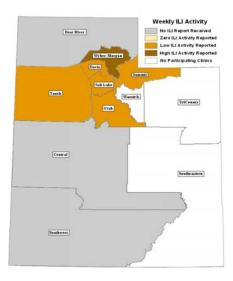
MMWR Week 16: 4/19/2009 to 4/25/2009

Health District	County	Age-Specific ILI Percentages				All Ages ILI
		0 - 4 year olds	5 - 24 year olds	25 - 64 year olds	65 years and older	Percentage
Bear River	Cache					0.0
Central	Sanpete					0.0
Davis	Davis	0.0	0.0	0.0	3.4	0.3
Salt Lake	Salt Lake	1.2	1.7	0.5	0.3	0.7
Southwest	Washington	0.0	0.0	0.0	0.0	0.0
Summit	Summit	0.0	1.3	0.3	0.0	0.4
Tooele	Tooele	0.0	0.9	0.4	0.0	0.4
Utah	Utah	4.2	1.2	0.0	0.0	0.5
Weber-Morgan	Weber					2.0
State	All	1.2	1.5	0.4	0.3	0.7

Note: Only counties with enrolled clinical sites are listed. "—" = county does not report age groups.

Geographical Distribution

Weekly ILI activity by local health district MMWR Week 16: 4/19/2009 to 4/25/2009



High (Elevated) = ILI rate is above the state epidemic level.

Low (Normal) = ILI rate is the same or below the state epidemic level.

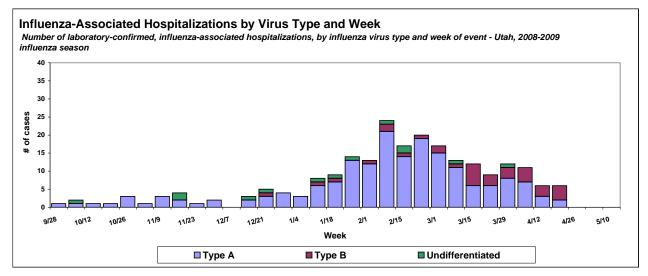
No Clinic = No clinics enrolled in local health district.

No Report = No report was received this week.

Influenza-Associated Hospitalizations

So far this influenza season, there have been 225 influenza-associated hospitalizations reported to the Utah Department of Health. At this time last year, there had been 500 influenza-associated hospitalizations reported to the Utah Department of Health. The majority of individuals hospitalized with influenza have risk factors for severe illness, which is expected.

79% of influenza-associated hospitalizations have been identified as Type A, 15% Type B, and 6% unknown.



Cumulative Influenza-Associated Hospitalizations by Age Group, 2008-2009

Age Group	Number of Hospitalizations	Percentage of Hospitalizations	Rate Per 100,000 Persons per Year
< 1 year	55	24.2	101.41
1-4 years	56	24.7	26.04
5-14 years	31	13.7	6.68
15-24 years	14	6.2	2.79
25-34 years	11	4.8	2.55
35-44 years	7	3.1	2.04
45-54 years	16	7.0	5.13
55-64 years	9	4.0	4.02
65-74 years	10	4.4	7.79
75-84 years	14	6.2	17.47
85+ years	4	1.8	13.78

Viral Typing and Antiviral Susceptibility

Influenza Viruses Typed (Utah):		
Influenza A (H1)	78	
Influenza A (H3)	1	
Influenza B	16	

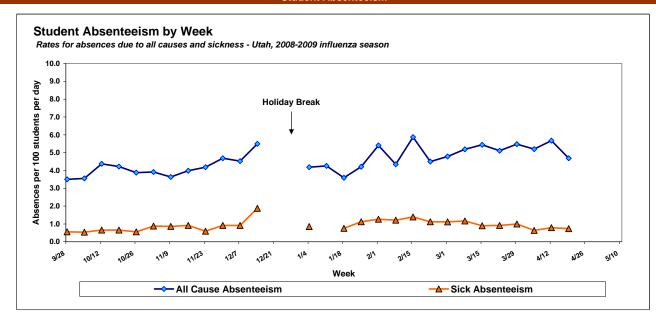
Antiviral Susceptibility Data (National):

	· · · · · · · · · · · · · · · · · · ·				
	Isolates tested (n)	Resistant Viruses, Number (%)			
	isolates testeu (II)	Oseltamivir	Zanamivir	Adamantanes	
Influenza A (H1N1)	770	765 (99.4%)	0 (0)	3 (0.4%)	
Influenza A (H3N2)	118	0 (0)	0 (0)	116 (100%)	
Influenza B	328	0 (0)	0 (0)	N/A*	

^{*}The adamantanes (amantadine and rimantadine) are not effective against influenza B viruses.

CDC's Interim Antiviral Guidelines for use During the 2008-2009 Influenza Season: http://www.cdc.gov/flu/professionals/antivirals/index.htm

Student Absenteeism



Weekly Student Absenteeism - Utah MMWR Week 16: 4/19/2009 to 4/25/2009

Health District	County	All absences per 100 students/day	Sick absences per 100 students/day
Bear River	Box Elder	2.5	
	Cache	4.1	
	Rich	5.3	
Central	Sanpete	0.0	0.0
	Wayne	2.3	
Davis	Davis	3.6	0.7
Salt Lake	Salt Lake	3.6	
Southeast	Carbon	4.2	
	Emery	10.1	
	Grand	4.0	
Southwest	Washington	0.0	
Tooele	Tooele	6.6	
Utah	Utah	5.1	
Wasatch	Wasatch	4.6	
Weber-Morgan	Weber	7.2	
State	All	4.7	0.7